

22-23 Climate Survey for Students

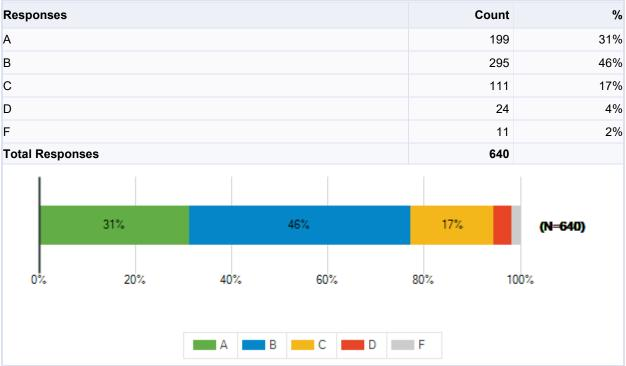
Survey Results

Roberts Middle School

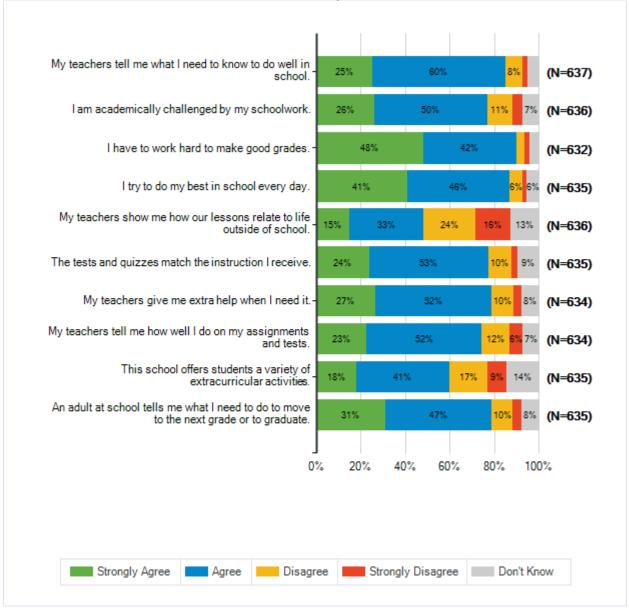
Lamar Consolidated ISD February 1 - March 21, 2023



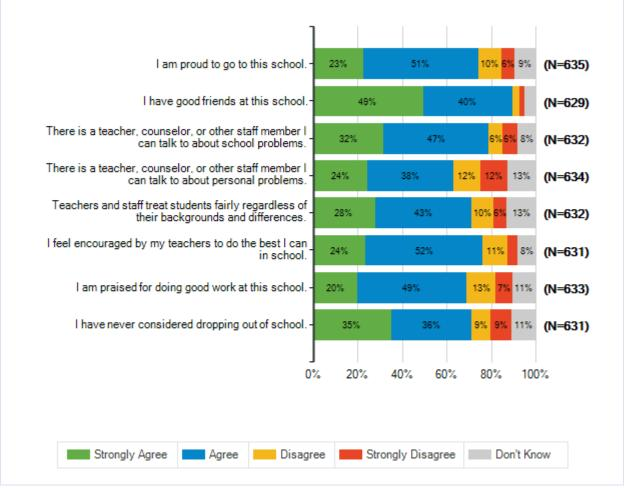
Students receive grades of A, B, C, D or F to report the quality of their work. What grade would you give the overall quality of the education at your school? On this scale, A represents outstanding, C is average and F is failing.



		Strongly Agree	Agree	Disagree	Strongly Disagree	Don't Know	Total Responses
	My teachers tell me what I	161	380	49	14	33	
a)	need to know to do well in school.	25%	60%	8%	2%	5%	637
	I am academically challenged	168	321	72	29	46	
b)	by my schoolwork.	26%	50%	11%	5%	7%	636
	I have to work hard to make	305	264	21	15	27	
c)	good grades.	48%	42%	3%	2%	4%	632
		260	291	37	11	36	
d)	I try to do my best in school every day.	41%	46%	6%	2%	6%	635
	My teachers show me how	96	210	150	99	81	
e)	our lessons relate to life outside of school.	15%	33%	24%	16%	13%	636
	The tests and quizzes match	152	339	65	19	60	
f)	the instruction I receive.	24%	53%	10%	3%	9%	635
	My taachara siya ma aytra	170	330	61	23	50	
g)	My teachers give me extra help when I need it.	27%	52%	10%	4%	8%	634
	My teachers tell me how well	145	327	78	38	46	
h)	l do on my assignments and tests.	23%	52%	12%	6%	7%	634
	This school offers students a	116	263	110	55	91	
i)	variety of extracurricular activities.	18%	41%	17%	9%	14%	635
	An adult at school tells me	199	301	61	25	49	
j)	what I need to do to move to the next grade or to graduate.	31%	47%	10%	4%	8%	635



&n	ıbsp						
Ho	w strongly do you agree or d	lisagree wit	h each of th	e following sta	atements?		
		Strongly Agree	Agree	Disagree	Strongly Disagree	Don't Know	Total Responses
	I am proud to go to this	145	326	66	38	60	
(a)	school.	23%	51%	10%	6%	9%	635
	I have wood friends at this	311	252	20	13	33	
(b)	I have good friends at this school.	49%	40%	3%	2%	5%	629
	There is a teacher, counselor,	201	298	39	41	53	
(c)	or other staff member I can talk to about school problems.	32%	47%	6%	6%	8%	632
	There is a teacher, counselor, or other staff member I can	155	244	77	76	82	
(d)	talk to about personal problems.	24%	38%	12%	12%	13%	634
	Teachers and staff treat	176	274	63	37	82	
(e)	students fairly regardless of their backgrounds and differences.	28%	43%	10%	6%	13%	632
	I feel encouraged by my	150	331	70	28	52	
(f)	teachers to do the best I can in school.	24%	52%	11%	4%	8%	631
	I am project for doing good	126	311	82	47	67	
(g)	I am praised for doing good work at this school.	20%	49%	13%	7%	11%	633
		221	228	55	57	70	
(h)	I have never considered dropping out of school.	35%	36%	9%	9%	11%	631

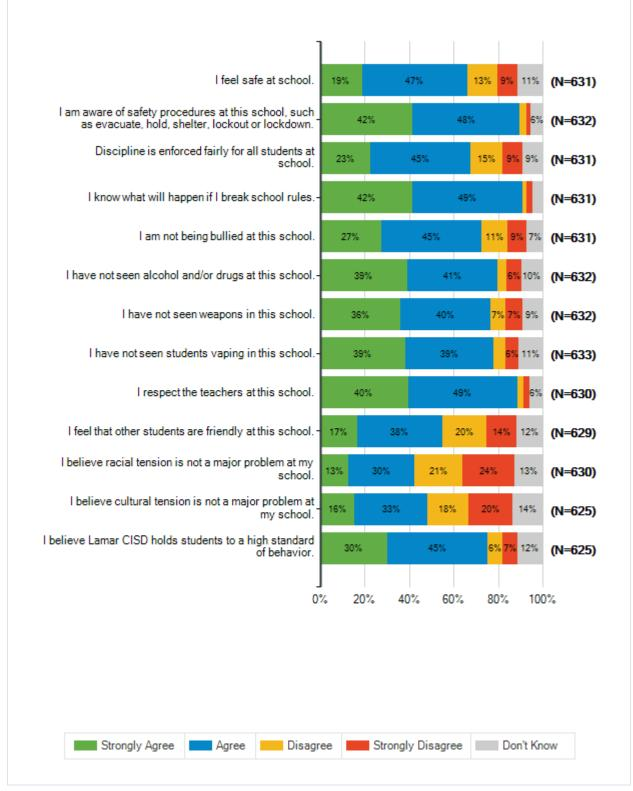


Но	ibsp w strongly do you agree or d	lisagree wit	h each of th	e following st	atements?		
		Strongly Agree	Agree	Disagree	Strongly Disagree	Don't Know	Total Response
	I receive support that	121	318	58	31	102	
a)	addresses my individual needs.	19%	50%	9%	5%	16%	630
	I receive the support I need to	169	337	37	21	66	
b)	prepare for the next grade level/life after high school.	27%	53%	6%	3%	10%	630
		146	330	70	30	58	
c)	My teacher(s) is/are available when needed.	23%	52%	11%	5%	9%	634
		137	275	98	67	57	
d)	I adapt to changes easily.	22%	43%	15%	11%	9%	634
		111	247	118	85	71	
e)	I handle frustrations well.	18%	39%	19%	13%	11%	632
	I can complete all my	158	321	58	25	73	
(f)	assignments in a timely manner.	25%	51%	9%	4%	11%	635
	I receive support that addres			19%	50%		(N=630)
	grade le	evel/life after l	high school.	27%	53%	<mark>6%</mark> 10% ((N=630)
	My teacher(s) is/ar	e available w	hen needed	23%	52%	11% 9% ((N=634)
	I	adapt to cha	nges easily	22%	43%	15% <mark>11%</mark> 9% ((N=634)
		l handle frust	rations well	18% 35	9% 19%	13% 11% ((N=632)
	l can complete all my assign	ments in a tim	ely manner	25%	51%	<mark>9%</mark> 11% ((N=635)
] ۵%	° 20% 4	40% 60%	80% 100%	

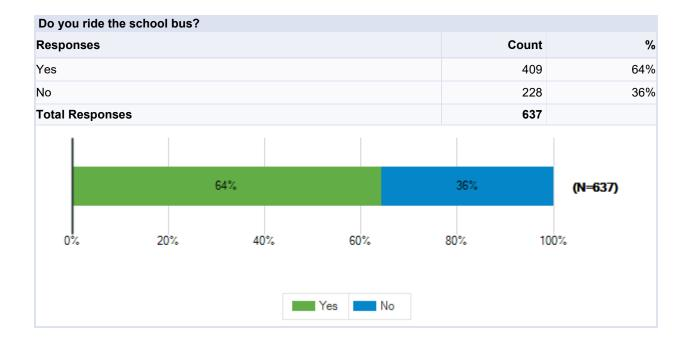
&n	bsp						
Но	w strongly do you agree or d	lisagree with	each of th	e following st	atements?		
		Strongly Agree	Agree	Disagree	Strongly Disagree	Don't Know	Total Responses
	A principal, teacher, guidance counselor, or college & career facilitator has given me advice on how to apply for scholarships.	0	0	0	0	0	
(a)		0%	0%	0%	0%	0%	0
	A principal, teacher, guidance counselor, or college & career facilitator has given	0	0	0	0	0	
b)		0%	0%	0%	0%	0%	0
	A principal, teacher, guidance counselor, or college &	0	0	0	0	0	
(c)	career facilitator has explored post-high school career and education paths with me.	0%	0%	0%	0%	0%	0
	т	nere were r	o respon	ses to this q	uestion.		
		lere were i	lo respons	ses to this q	uestion.		

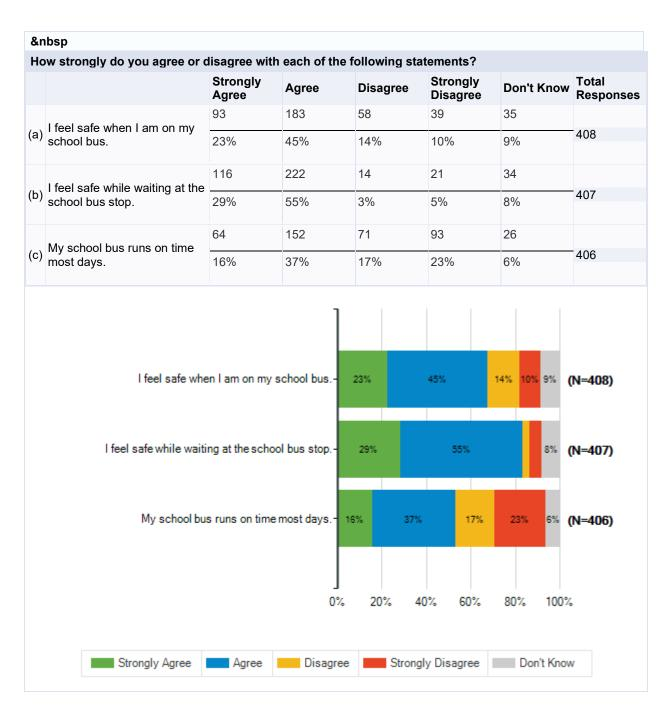
	w strongly do you agree or c	lisagree wit	h each of the	e following sta	atements?		
		Strongly Agree	Agree	Disagree	Strongly Disagree	Don't Know	Total Response
	Mu nonceto (nu condicano, colo no c	307	265	25	19	20	
(a)	My parents/guardians ask me about my day at school.	48%	42%	4%	3%	3%	636
	My parents/guardians	170	279	83	37	64	
b)	participate in school activities with me.	27%	44%	13%	6%	10%	633
	My parents/guardians communicate with my	203	261	62	22	83	
(c)	teachers about how I am doing in school.	32%	41%	10%	3%	13%	631
	My parents/guardians or other family members help	283	282	17	21	30	
(d)	me with my homework if I ask.	45%	45%	3%	3%	5%	633
	My parents/guardians ask m	e about mv da	ay at school	48%	42°	s 1	N=636)
	My parents/guardians ask m	e about my da	ay at school	48%	42°	s 1	N=636)
	My parents/guardians ask m	-					N=636)
	My parents/guardians ask m My parents/guardians parti	-		48% 27%	429 44%		N=636) N=633)
	My parents/guardians parti My parents/guardians comm	cipate in scho	ool activities with me.			13% 6% 10% (
	My parents/guardians parti My parents/guardians comm about My parents/guardians or other	cipate in scho nunicate with how I am doir	ool activities with me. my teachers ng in school. wers help me	27%	44%	13% 6% 10% (10% 13% (N=633)
	My parents/guardians parti My parents/guardians comm about My parents/guardians or other	cipate in scho nunicate with how I am doir family memb	ool activities with me. my teachers ng in school. wers help me	27% 32%	44% 41%	13% 6% 10% (10% 13% (N=633) N=631)
	My parents/guardians parti My parents/guardians comm about My parents/guardians or other	cipate in scho nunicate with how I am doir family memb	ool activities with me. my teachers ng in school. wers help me	27% 32% 45%	44% 41%	13% 6% 10% (10% 13% (N=633) N=631) N=633)

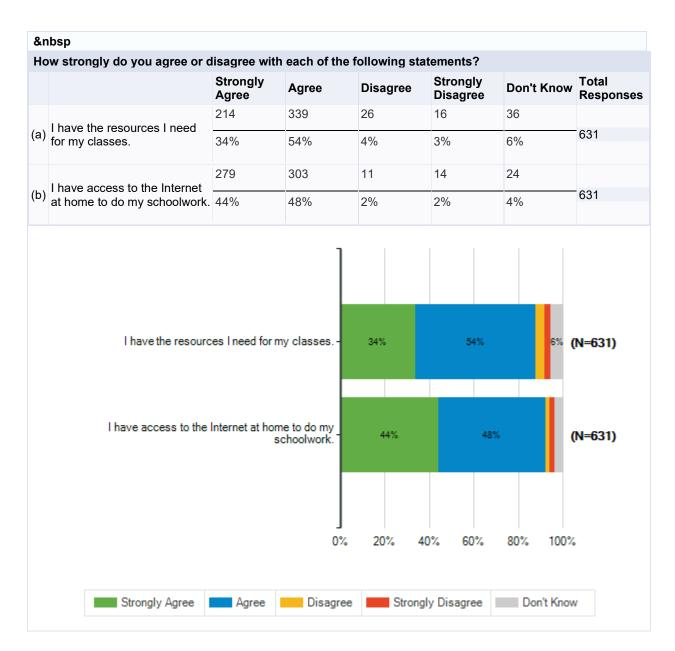
Ho	w strongly do you agree or d	isagree witl	h each of th	e following sta	atements?		
		Strongly Agree	Agree	Disagree	Strongly Disagree	Don't Know	Total Responses
		119	299	84	57	72	
(a)	l feel safe at school.	19%	47%	13%	9%	11%	631
	I am aware of safety	263	304	18	12	35	
(b)	procedures at this school, such as evacuate, hold, shelter, lockout or lockdown.	42%	48%	3%	2%	6%	632
		144	281	93	54	59	
(c)	Discipline is enforced fairly for all students at school.	23%	45%	15%	9%	9%	631
		262	312	11	16	30	
(d)	I know what will happen if I break school rules.	42%	49%	2%	3%	5%	631
		173	285	72	54	47	
(e)	I am not being bullied at this school.	27%	45%	11%	9%	7%	631
		247	256	27	41	61	
(f)	I have not seen alcohol and/or drugs at this school.	39%	41%	4%	6%	10%	632
		228	255	44	46	59	
(g)	I have not seen weapons in this school.	36%	40%	7%	7%	9%	632
	I have not seen students	244	250	32	37	70	
(h)	vaping in this school.	39%	39%	5%	6%	11%	633
		249	308	19	15	39	
(i)	I respect the teachers at this school.	40%	49%	3%	2%	6%	630
		105	240	124	87	73	
(j)	I feel that other students are friendly at this school.	17%	38%	20%	14%	12%	629
	I believe racial tension is not	81	187	134	149	79	
(k)	a major problem at my school.	13%	30%	21%	24%	13%	630
	I believe cultural tension is	97	205	114	123	86	
(I)	not a major problem at my school.	16%	33%	18%	20%	14%	625
	I believe Lamar CISD holds	188	283	40	42	72	
m)	students to a high standard of behavior.	30%	45%	6%	7%	12%	625



	llying						
		Strongly Agree	Agree	Disagree	Strongly Disagree	Don't Know	Total Responses
	If I tell a teacher or other adult that someone is bullying me,	184	274	50	42	83	
(a)	that person will do something to help.	29%	43%	8%	7%	13%	633
	Students here make it clear	92	183	141	151	65	
b)	that bullying is not tolerated.	15%	29%	22%	24%	10%	632
	Taashana kana maka italaan	256	267	29	29	50	
(c)	Teachers here make it clear that bullying is not tolerated.	41%	42%	5%	5%	8%	631
	If I tell a teacher or oth bullying me, that person v			29%	43%	<mark>8% 7%</mark> 13% (N=633)
		will do sometl	ning to help. [–]	29% 15% 29%	43%		N=633) N=632)
	bullying me, that person v	will do sometl t clear that bu	ning to help. ⁻ Ilying is not tolerated. ⁻			24% 10% (
	bullying me, that person v Students here make it	will do sometl t clear that bu	ning to help. Ilying is not tolerated.	15% 29%	22%	24% 10% (N=632)
	bullying me, that person v Students here make it	will do sometl t clear that bu	ning to help. Ilying is not tolerated.	15% 29% 41%	22%	24% 10% (N=632) N=631)





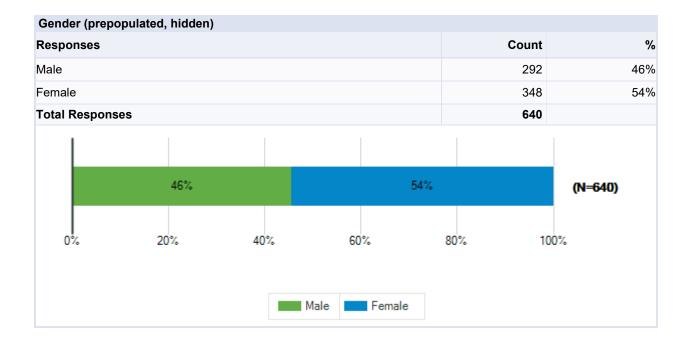


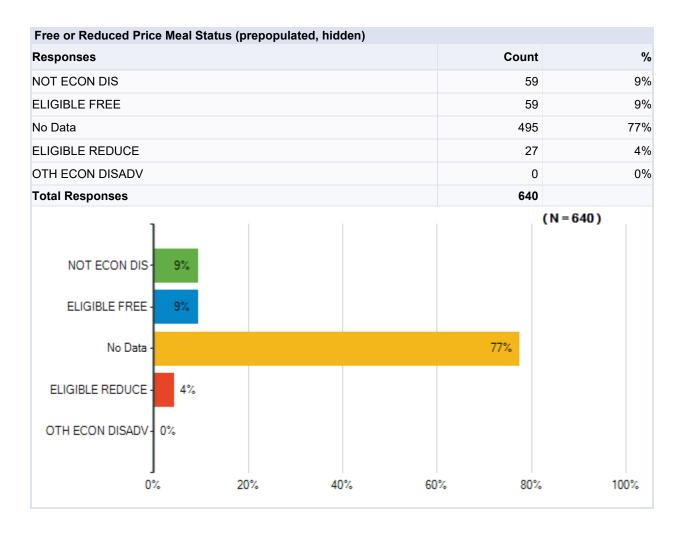
&n Ho	w strongly do you agree or d	lisagree witl	n each of the	following sta	atements?		
		Strongly Agree	Agree	Disagree	Strongly Disagree	Don't Know	Total Response
		112	295	113	56	57	
a)	My school is kept clean.	18%	47%	18%	9%	9%	633
	My school is well-maintained,	198	307	45	40	46	
D)	with working air conditioning and heat, good lighting and well-kept grounds.	31%	48%	7%	6%	7%	636
		My school is	kept clean	18%	47%	18% 9% 9% (N=633)
	My school is well-ma conditioning and heat, go	intained, with	working air id well-kept -	18%	47%		N=633) N=636)
	My school is well-ma conditioning and heat, go	intained, with	working air				-
	My school is well-ma conditioning and heat, go	intained, with	working air d well-kept- grounds.	31%	48%	7% 6% 7% (N=636)
	My school is well-ma conditioning and heat, go	intained, with	working air id well-kept -	31%			N=636)

		Strongly Agree	Agree	Disagree	Strongly Disagree	Don't Know	, Total Responses
	All students have equitable	191	283	31	16	105	
(a)	access and opportunity to succeed.	31%	45%	5%	3%	17%	626
	The district distributes	172	284	21	15	136	
(b)	resources equitably to all schools in the district.	27%	45%	3%	2%	22%	628
	The campus equitably represents students and	185	281	27	16	119	
(c)	families of diverse backgrounds.	29%	45%	4%	3%	19%	628
	Curriculum materials are	147	252	23	17	184	
(d)	culturally diverse.	24%	40%	4%	3%	30%	623
	All students have equitable	access and o	pportunity to succeed.	31%	45%	17%	(N=626)
	All students have equitable The district distribute	s resources ed	succeed.	31% 27%	45% 45%		(N=626) (N=628)
		s resources ea schools in sents students	quitably to all n the district.			22%	
	The district distribute	s resources ec schools in sents students of diverse b	auitably to all n the district. and families ackgrounds.	27%	45%	22%	(N=628)

		Strongly Agree	Agree	Disagree	Strongly Disagree	Don't Know	Total Responses
	School leaders and staff at	227	285	19	15	89	
a)	my school are welcoming to families of all cultures.	36%	45%	3%	2%	14%	635
	School leaders and staff at my school are welcoming to	221	278	17	13	106	
b)	families of all economic backgrounds.	35%	44%	3%	2%	17%	635
	School leaders and staff at my school are welcoming to	227	279	22	16	88	
(c)	families of all races/ethnicities.	36%	44%	3%	3%	14%	632
	School leaders and staff at	220	291	15	13	91	
(d)	my school are welcoming to families of all religions.	35%	46%	2%	2%	14%	630
	School leaders and staff at my school are welcoming to	218	281	15	15	98	
e)	families who speak languages other than English.	35%	45%	2%	2%	16%	627
	School leaders and staff at my		elcoming to all cultures.	36%	45%	14% (N=635)
	School leaders and staff at my families of al	/ school are w Il economic ba		35%	44%	17% (N=635)
	School leaders and staff at my famili	/ school are w es of all races	elcoming to /ethnicities.	36%	44%	14% (N=632)
	School leaders and staff at my	school are w families of a	elcoming to all religions.	35%	46%	14% (N=630)
				35%	45%	16% (N=627)
	School leaders and staff at my families who speak lang	uages other th	ian English.				

lespo	onses				Count	9	
					0	0%	
					640	100%	
					0	09	
					0		
				0	00		
0				0	00		
1				0	00		
2	Responses				0 640	00	
5 - 6 -	0%					N = 640) 100%	
I	0% 0%						
- 1	0%						
10 -	0%						
11	0%						
12 -	0%						

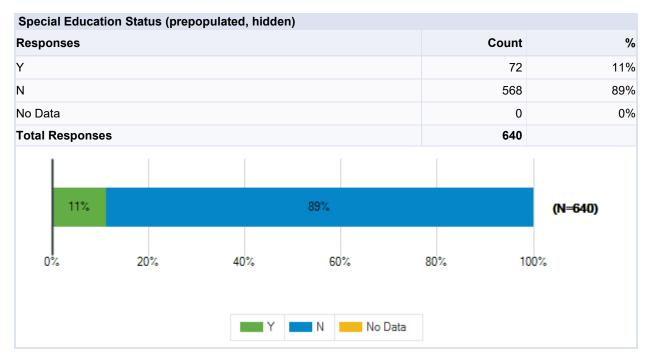


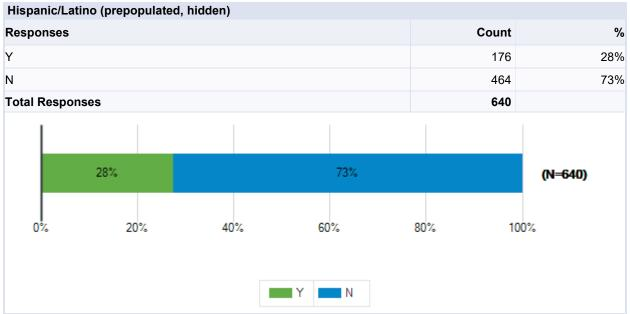


Language Spoken at Home(prepopulated, hidden)	_	
Responses	Count	%
AFRIKAANS	1	0%
AKAN	1	0%
ALBANIAN, TOSK	1	0%
AMHARIC	0	0%
ARABIC	12	2%
BALINESE	0	0%
BENGALI	1	0%
BOSNIAN	0	0%
BURMESE	1	0%
CAMBODIAN	0	0%
CANTONESE	0	0%
CEBUANO	0	0%
CHAOCHOW/TEOCHIU	0	0%
CHINESE	0	0%
CROATIAN	0	0%
CROW	0	0%
CZECH	0	0%
EFIK	0	0%
ENGLISH	487	76%
ESKIMO	0	0%
ESTONIAN	0	0%
ETHIOPIC	0	0%
EWE	0	0%
FARSI	0	0%
FINNISH	0	0%
FRENCH	0	0%
FUKIEN/HOKKIEN	0	0%
GERMAN	0	0%
GUJARATI	1	0%
HAINANESE	0	0%
HAITIAN-CREOLE	0	0%
НАККА	0	0%
HAUSA	0	0%
HEBREW	0	0%
HINDI	1	0%
HUNGARIAN	0	U%
HUNGARIAN IBO/IGBO	0 3	0% 0%

22-23 Climate Survey		00/
	0	0%
ITALIAN	0	0%
JAPANESE	1	0%
KACHE	0	0%
KONKANI	1	0%
KOREAN	0	0%
KRIO	0	0%
KURDISH	1	0%
LAOTIAN	0	0%
LINGALA	0	0%
LITHUANIAN	0	0%
LUGANDA	0	0%
MALAY	0	0%
MALAYALAM	1	0%
MANDARIN	5	1%
MANDE	0	0%
MARATHI	0	0%
NATIVE AMERICAN LANGUAGES	0	0%
NEPALI	0	0%
NORWEGIAN	0	0%
No Data	0	0%
ORIYA	0	0%
OTHER LANGUAGES	3	0%
PANJABI	0	0%
PASHTO	0	0%
PILIPINO	0	0%
POLISH	0	0%
PORTUGUESE	2	0%
RUSSIAN	2	0%
SAMOAN	0	0%
SERBIAN	0	0%
SHANGHAI	0	0%
SHONA	0	0%
SIKKIMESE	0	0%
SINDHI	0	0%
SINHALESE	0	0%
SOMALI	0	0%
ѕотно	0	0%
SPANISH	86	13%
SWAHILI	1	0%
SWEDISH	0	0%

TAIWANESE/FORMOSAN/MIN NAN	0	0%
TAMIL	1	0%
TELUGU	0	0%
THAI	0	0%
TIBETAN	0	0%
TIGRINYA	1	0%
TIWA	0	0%
TURKISH	2	0%
UKRAINIAN	1	0%
URDU	4	1%
VIETNAMESE	12	2%
YORUBA	6	1%
Total Responses	639	





Race/Ethnicity (prepopulated, hidden)		
Responses	Count	%
White	378	59%
Asian	70	11%
American Indian or Alaskan Native	19	3%
Black or African American	168	26%
Native Hawaiian or Other Pacific Islander	5	1%
Total Responses	640	
White - Asian - 11% American Indian or Alaskan Native - 3% Black or African American - 26% Native Hawaiian or Other Pacific Islander - 1% 0% 20% 40%	59%	N = 640)

